An official website of the United States government <u>Here's how you know</u>

This site is being upgraded. It's an early, in-progress version of an improved ESF Transparency Portal.



U.S. DEPARTMENT OF EDUCATION Education Stabilization Fund

ESF / ESF Reporting / HEER - 044009934 - Year Four - Page 19 - Review

HEER Recipient Reporting Data Collection - Year Four

Submitted: Kaufman, Shondra - 6/29/2024, 11:26:18 AM

Page 19 - Review

General Information ~ Institutions must provide complete answers to each question. Institutional Identifiers and Contact Information: 1) Institution Name DUNS# UEI (SAM) a) SAN JOAQUIN DELTA COMMUNITY COLLEGE DISTRICT 044009934 J1M3XMMKNH73 Identify the applicable OPEID(s) for this annual report: b) OPEID 00128000 Identify the applicable IPEDS unitid(s) for this annual report: c)

1 of 42

Submitted

~

	Unitid 122658
d)	For this annual report, please report on these HEERF grant PR/Award Numbers:
	PR/Award Number (Program) / Award Amount P425E203043 (Student Aid) / \$23,254,124
	PR/Award Number (Program) / Award Amount P425F205219 (Institutional Portion) / \$27,492,698
	PR/Award Number (Program) / Award Amount P425L200650 (Minority Serving Institutions) / \$3,273,462
	PR/Award Number (Program) / Award Amount P425S210160 (Supplemental Assistance to Institutions of Higher Education) / \$3,917,715
2)	Did you expend all of your HEERF I, II, & III funds available prior to the end of the reporting period, making this your final annual report?
	If your institution did not expend all available HEERF grant funds by the end of the reporting period, and will not have any HEERF expenditures to report after the current reporting period (including, for example, because funds have expired), please respond "YES" indicating that this will be your final annual report.
We	bsites ^
3)	Reporting on institution websites:
a	HEERF quarterly reporting webpage URL:

https://www.deltacollege.edu/campus-offices/administrative-services/fiscal-services/financial-reports#HEERF

b) Student and Institutional Portion Reporting: Provide all active website URLs posted by your campus, or by the institution on behalf of your campus(es), as required by the public posting requirement from the May 13, 2021

~



Student and Institutional Portion URL https://www.deltacollege.edu/campus-offices/administrative-services/fiscal-services/financial-reports#HEERF

²See https://www.federalregister.gov/d/2021-10196

³Include active landing/portal page(s) for quarterly reporting webpage(s). In addition, report any active quarterly reporting webpage(s) not referenced or linked from landing or portal pages including those that were published prior to quarterly reporting guidance (https://www2.ed.gov/about/offices/list/ope/ heerfquarterlyreport2022.pdf)

How Aid Helped

- 4) How has HEERF helped your institution and your students?
 - a) HEERF enabled my institution to continue offering planned programs (i.e., programs of study listed in our course catalog) that were at risk of discontinuation due to pandemic-related factors

Stro	ngly disagree	Disagree	Neutral	Agree	Strongly agree	N/A	Unable to Determine	
------	---------------	----------	---------	-------	----------------	-----	---------------------	--

b) HEERF enabled my institution to keep student net prices similar to pre-pandemic levels

Strongly disagree	Disagree	Neutral	Agree	Strongly agree	N/A	Unable to Determine	
-------------------	----------	---------	-------	----------------	-----	---------------------	--

Net price refers to costs covered by students and their families and is calculated by adding tuition, fees, books, supplies, and living costs and subtracting grant and/or scholarship aid (e.g., Pell grants, school-based grants, merit scholarships)

c) HEERF enabled my institution to keep students enrolled by providing them with electronic devices and Internet access

	Strongly disagree	Disagree	Neutral	Agree	Strongly agree	N/A	Unable to Determine	
--	-------------------	----------	---------	-------	----------------	-----	---------------------	--

HEERF enabled my institution to keep students enrolled who were at risk of dropping out due to pandemicd) related factors by providing direct financial support to students Strongly disagree Disagree Neutral Agree Strongly agree N/A Unable to Determine HEERF enabled my institution to keep faculty, staff, employees, and contractors at full salary levels who were e) at risk of unemployment due to pandemic-related factors Unable to Determine Strongly disagree Disagree Neutral Agree Strongly agree N/A HEERF enabled my institution to purchase COVID tests, health screening, and the healthcare needed to help f) students and faculty Strongly disagree Disagree Neutral Agree Strongly agree N/A Unable to Determine

Aid Determination

- 5) How did your institution determine which students received emergency financial aid grants to students and how much each student would receive? Please indicate if any of the following strategies were used at least once during the reporting period
- a) Did you ask students to apply for funds?
 - i) Did you use that application to determine the amount of a student's emergency financial aid grant?

Yes	No
Yes	No

~

1)	What needs did you prioritize to determine the a	mount	of the
a)	Food	Yes	No
b)	Housing	Yes	No
c)	Course materials (non-technology)	Yes	No
d)	Technology	Yes	No
e)	Health care	Yes	No
f)	Child care	Yes	No
g)	Transportation	Yes	No
h)	Lost income (e.g., Loss of Employment/Reduced Income)	Yes	No
i)	Other	Yes	No
	If yes, please specify Specify Financial Need		

	Did your application require students to submit supporting documentation of their needs or difficulty meeting expenses?	Yes	No				
(pre spe	l you use any institutional administrative data e-existing data that did not come from a HEERF- ecific application form) in determining the amount funds awarded to students?	Yes	No				
i)	Which of these student factors did you prioritize	in the	grant de	erminatio	on proce	ss?	
1)	Enrollment intensity (i.e., full-time/part-time status, number of credits the student is taking, etc.)	Yes	No				
2)	Location (i.e., branch campus)	Yes	No				
3)	Pell Grant eligibility	Yes	No				
4)	FAFSA data elements	Yes	No				

Yes	No
Yes	No
-	Yes Yes Yes Yes Yes

Aid Distribution

^

) (Checks	Yes	No					
b) [Electronic funds transfer /Direct deposit	Yes	No					
c) [Debit cards	Yes	No					
d)	Payment apps	Yes	No					
e) (Other	Yes	No					
lf ye	s, please specify							
	vards were processed through a 3rd part vendor. Student cho posit or check.	ose how	they wa	nted to rece	ive their fu	unds, thro	ugh direc	

Emergency Grants - Guidance

 $\mathbf{\wedge}$

~

7) Did your institution provide any instructions, directions, or guidance to students (e.g., FAQs) about the emergency financial aid grants upon disbursement?

Yes No

Emergency Grants - Counts, Student, and Institution Funds

8) What percentage of students received emergency grants and how much did students receive in emergency grants by fund type and student type?
Note: Institutions must provide complete answers to each question.

a) Complete the following table:

When IPEDS definitions apply (categories labeled with "(IPEDS categories)" in the form), use the same category for each student that is used to report to IPEDS. For the second and third annual HEERF reports (reporting on calendar years 2021 and 2022 in early 2022 and early 2023 respectively), if a student is not reported to IPEDS, for example because they are not enrolled for credit in courses that could lead to an award, then report that student under "Students not categorized in IPEDS." In the fourth, and fifth annual HEERF reports "Students not categorized in IPEDS" will no longer be an option in the form and institutions will need to track all of their students (regardless of if they would be included in IPEDS enrollment counts) and categorize them using the IPEDS classification methodology

Emergency Financial Aid Grants Awarded to Students: Report only disbursements related to Emergency Financial Aid Grants including using those grants to satisfy outstanding accounts. Any disbursements unrelated to Emergency Financial Aid Grants should not be included in the reported expenditures

	Undergraduate ₆ full-time ₈ Pell grant recipients ₉	Undergraduate ₆ full-time ₈ Non- Pell grant recipients ₁₀	Undergraduate ₆ part-time Pell grant recipients	Undergraduate ₆ part-time Non- Pell grant recipients	Graduate full-time recipients	Graduate part-time recipients	Other ₇	То	
Number of									

9 of 42

	Undergraduate ₆ full-time ₈ Pell grant recipients ₉	Undergraduate ₆ full-time ₈ Non- Pell grant recipients ₁₀	Undergraduate ₆ part-time Pell grant recipients	Undergraduate ₆ part-time Non- Pell grant recipients	Graduate full-time recipients	Graduate part-time recipients	Other ₇	То
Students How many students were enrolled? (unduplicated count for the reporting period)	Number 3,556	Number 3,661	Number 5,566	Number 14,520	Number O	Number O	Number O	Tota 27,;
Number of HEERF Student Recipients – Emergency Grants to Students (unduplicated) How many students received HEERF emergency financial aid grants? (unduplicated across all HEERF sections)	Number 43	Number 16	Number 20	Number 18	Number O	Number O	Number O	Tota 97

	Undergraduate ₆ full-time ₈ Pell grant recipients ₉	Undergraduate ₆ full-time ₈ Non- Pell grant recipients ₁₀	Undergraduate ₆ part-time Pell grant recipients	Undergraduate ₆ part-time Non- Pell grant recipients	Graduate full-time recipients	Graduate part-time recipients	Other ₇	То
HEERF (a)(1) Student Aid Portion Amount Disbursed What was the amount disbursed directly to students as Emergency Financial Aid Grants?	Amount \$ 89,250.00	Amount \$ 35,250.00	Amount \$ 39,000.00	Amount \$ 45,000.00	Amount \$ 0.00	Amount \$ 0.00	Amount \$ 0.00	Tot: \$2
HEERF (a)(1) Student Aid Portion Amount Disbursed What was the amount of Emergency Financial Aid Grants applied to satisfy student's outstanding account balance upon receiving	Amount \$ 0.00	Amount \$ 0.00	Amount \$ 0.00	Amount \$ 0.00	Amount \$ 0.00	Amount \$ 0.00	Amount \$ 0.00	Tot. \$0

	Undergraduate ₆ full-time ₈ Pell grant recipients ₉	Undergraduate ₆ full-time ₈ Non- Pell grant recipients ₁₀	Undergraduate ₆ part-time Pell grant recipients	Undergraduate ₆ part-time Non- Pell grant recipients	Graduate full-time recipients	Graduate part-time recipients	Other ₇	То
affirmative written consent from students to do so? If funds were not used for this purpose, report \$0. Include only amounts that benefited students who directly received Emergency Financial Aid Grants.								
HEERF (a)(1) Institutional Portion Amount Disbursed What was the amount disbursed directly to students as Emergency	Amount \$ 0.00	Amount \$ 0.00	Amount \$ 0.00	Amount \$ 0.00	Amount \$ 0.00	Amount \$ 0.00	Amount \$ 0.00	Tota \$0.

	Undergraduate ₆ full-time ₈ Pell grant recipients ₉	Undergraduate ₆ full-time ₈ Non- Pell grant recipients ₁₀	Undergraduate ₆ part-time Pell grant recipients	Undergraduate ₆ part-time Non- Pell grant recipients	Graduate full-time recipients	Graduate part-time recipients	Other ₇	То
Financial Aid Grants?								
HEERF (a)(1) Institutional Portion Amount Disbursed What was the amount of Emergency Financial Aid Grants applied to satisfy student's outstanding account balances upon receiving affirmative written consent from students to do so? If funds were not used for this purpose, report \$0.	Amount \$ 0.00	Amount \$ 0.00	Amount \$ 0.00	Amount \$ 0.00	Amount \$ 0.00	Amount \$ 0.00	Amount \$ 0.00	Tota \$0.0

	Undergraduate ₆ full-time ₈ Pell grant recipients ₉	Undergraduate ₆ full-time ₈ Non- Pell grant recipients ₁₀	Undergraduate ₆ part-time Pell grant recipients	Undergraduate ₆ part-time Non- Pell grant recipients	Graduate full-time recipients	Graduate part-time recipients	Other ₇	То
Include only								
amounts that								
benefited								
students who								
directly								
received								
Emergency								
Financial Aid								
Grants.								
If funds were used								
to discharge								
account balances								
as lost revenue								
using institutional								
funds without								
affirmative written								
consent, do not								
report here, report								
in 9b as unpaid								
student accounts								
receivable or other								
student account								
debts.								

⁶For students in both undergraduate and graduate categories, classify as a graduate student.

⁷Students that are not considered undergraduate or graduate students, for example, non-credit students.

⁸For students who had multiple enrollment intensities, classify as full-time.

⁹Designate the student as a Pell grant recipient if the student was a Pell grant recipient at any time within the applicable reporting period. ¹⁰Includes non-FAFSA filers.

Emergency Grants - (a)(2), (a)(3), and (a)(4) Funds

^

8) What percentage of students received emergency grants and how much did students receive in emergency grants by fund type and student type? Note: Institutions must provide complete answers to each question.

a) Complete the following table:

When IPEDS definitions apply (categories labeled with "(IPEDS categories)" in the form), use the same category for each student that is used to report to IPEDS. For the second and third annual HEERF reports (reporting on calendar years 2021 and 2022 in early 2022 and early 2023 respectively), if a student is not reported to IPEDS, for example because they are not enrolled for credit in courses that could lead to an award, then report that student under "Students not categorized in IPEDS." In the fourth, and fifth annual HEERF reports "Students not categorized in IPEDS" will no longer be an option in the form and institutions will need to track all of their students (regardless of if they would be included in IPEDS enrollment counts) and categorize them using the IPEDS classification methodology

Emergency Financial Aid Grants Awarded to Students: Report only disbursements related to Emergency Financial Aid Grants including using those grants to satisfy outstanding accounts. Any disbursements unrelated to Emergency Financial Aid Grants should not be included in the reported expenditures

Undergraduate ₆ full-time ₈ Pell grant recipients ₉	Undergraduate ₆ full-time ₈ Non- Pell grant recipients ₁₀	Undergraduate ₆ part-time Pell grant recipients	Undergraduate ₆ part-time Non- Pell grant recipients	Graduate full-time recipients	Graduate part-time recipients	Other7	Total
Amount	Amount	Amount	Amount	Amount	Amount	Amount	Total
\$ 0.00	\$ 0.00	\$ 0.00	\$ 0.00	\$ 0.00	\$ 0.00	\$ 0.00	\$0.00

	Undergraduate ₆ full-time ₈ Pell grant recipients ₉	Undergraduate ₆ full-time ₈ Non- Pell grant recipients ₁₀	Undergraduate ₆ part-time Pell grant recipients	Undergraduate ₆ part-time Non- Pell grant recipients	Graduate full-time recipients	Graduate part-time recipients	Other ₇	Total
directly to students as Emergency Financial Aid Grants? If funds were not used for this purpose, report \$0.								
HEERF (a)(2) Amount Disbursed (HBCUs, TCCUs, MSIs, and SIP) What was the amount of Emergency Financial Aid Grants applied to satisfy student's outstanding account	Amount \$ 0.00	Amount \$ 0.00	Amount \$ 0.00	Amount \$ 0.00	Amount \$ 0.00	Amount \$ 0.00	Amount \$0.00	Total \$0.00

	Undergraduate ₆ full-time ₈ Pell grant recipients ₉	Undergraduate ₆ full-time ₈ Non- Pell grant recipients ₁₀	Undergraduate ₆ part-time Pell grant recipients	Undergraduate ₆ part-time Non- Pell grant recipients	Graduate full-time recipients	Graduate part-time recipients	Other ₇	Tota
balances								
upon								
receiving								
affirmative								
written								
consent								
from								
students to								
do so? lf								
funds were								
not used for								
this								
purpose,								
report \$0.								
Include								
only								
amounts								
that								
benefited								
students								
who								
directly								
received								
Emergency								
Financial								
Aid Grants.								
lf funds were								
used to discharge								
account								

	Undergraduate ₆ full-time ₈ Pell grant recipients ₉	Undergraduate ₆ full-time ₈ Non- Pell grant recipients ₁₀	Undergraduate ₆ part-time Pell grant recipients	Undergraduate ₆ part-time Non- Pell grant recipients	Graduate full-time recipients	Graduate part-time recipients	Other7	Tota
balances as lost revenue using institutional funds without affirmative written consent, do not report here, report in 9b as unpaid student accounts receivable or other student account debts.								
HEERF (a)(3) Amount Disbursed (FIPSE,SAIHE, & SSARP) ¹³ What was the amount disbursed directly to students as Emergency Financial Aid Grants? If funds were not used for	Amount \$ 0.00	Amount \$ 0.00	Amount \$ 0.00	Amount \$ 0.00	Amount \$ 0.00	Amount \$ 0.00	Amount \$ 0.00	Total \$0.00

	Undergraduate ₆ full-time ₈ Pell grant recipients ₉	Undergraduate ₆ full-time ₈ Non- Pell grant recipients ₁₀	Undergraduate ₆ part-time Pell grant recipients	Undergraduate ₆ part-time Non- Pell grant recipients	Graduate full-time recipients	Graduate part-time recipients	Other ₇	Total
this purpose, report \$0.								
HEERF (a)(3) Amount Disbursed (FIPSE,SAIHE, & SSARP) ¹³ What was the amount of Emergency Financial Aid Grants applied to satisfy student's outstanding account balances upon receiving affirmative written consent from students to do so?		Amount \$0.00	Amount \$ 0.00	Amount \$ 0.00	Amount \$ 0.00	Amount \$ 0.00	Amount \$0.00	Total \$0.00

	Undergraduate ₆ full-time ₈ Pell grant recipients ₉	Undergraduate ₆ full-time ₈ Non- Pell grant recipients ₁₀	Undergraduate ₆ part-time Pell grant recipients	Undergraduate _ó part-time Non- Pell grant recipients	Graduate full-time recipients	Graduate part-time recipients	Other ₇	Tota
lf funds								
were not								
used for								
this								
purpose,								
report \$0.								
Include								
only								
amounts								
that								
benefited								
students								
who								
directly								
received								
Emergency								
Financial								
Aid Grants.								
lf funds were								
used to discharge								
account								
balances as lost								
revenue using								
institutional								
funds without								
affirmative								
written consent,								
do not report here, report in 9b								

	Undergraduate ₆ full-time ₈ Pell grant recipients ₉	Undergraduate ₆ full-time ₈ Non- Pell grant recipients ₁₀	Undergraduate ₆ part-time Pell grant recipients	Undergraduate ₆ part-time Non- Pell grant recipients	Graduate full-time recipients	Graduate part-time recipients	Other7	Total
as unpaid								
student accounts								
receivable or								
other student account debts.								
	in both undergradua	ate and graduate cate	egories classify as a s	zraduate student				
⁶ For students ⁷ Students tha	t are not considered	ate and graduate cate undergraduate or gr nrollment intensities,	aduate students, for		students.			
⁶ For students ⁷ Students tha ⁸ For students	t are not considered who had multiple er	undergraduate or gr	aduate students, for classify as full-time.	example, non-credit		applicable rep	orting peri	od.
⁶ For students ⁷ Students tha ⁸ For students ⁹ Designate th	t are not considered who had multiple er	undergraduate or gr nrollment intensities,	aduate students, for classify as full-time.	example, non-credit		applicable rep	orting peri	od.

Emergency Grants - Min/Max, Calculated Totals, and Averages

 \sim

~

Emergency Grants - Title IV

8) What percentage of students received emergency grants and how much did students receive in emergency grants by fund type and student type?
Note: Institutions must provide complete answers to each question.

b) Among the students enrolled in your institution, how many were NOT Title IV eligible throughout their enrollment during the reporting period?

c)

	Enrolled Students Not Eligible 10,203
	Based on the Department's Final Regulations issued on May 14, 2021 (86 FR 26608, available at https://www.federalregister.gov/d/2021-10190), students are not required to be eligible for Title IV student financial aid in order to receive HEERF emergency financial aid grants. Title IV eligibility for this question is based on the number of students for whom the institution has received an Institutional Student Information Record (ISIR) plus the number of students who completed any alternative form developed by the institution. In reporting these data, students should be classified as Title IV eligible if they were determined to be Title IV eligible at any point during the reporting period.
i)	The percentage of students enrolled in your institution who were NOT Title IV eligible throughout their enrollment during the reporting period is Percentage of Enrolled Students Not Eligible 37.37%
	Among students who received emergency financial aid grants, how many were NOT Title IV eligible throughout their enrollment during the reporting period? Students Not Eligible Who Received Grants 34
i)	The percentage of students who received emergency financial aid grants who were not Title IV eligible throughout their enrollment during the reporting period is Percentage of Students Not Eligible Who Received Grants 35.05%

Emergency Grants - Race/Ethnicity

~

8) What percentage of students received emergency grants and how much did students receive in emergency grants by fund type and student type?
Note: Institutions must provide complete answers to each question.

Race/Ethnicity (IPEDS categories)	Enrolled student count (unduplicated)	Number of students who received at least one Emergency Financial Aid Grant (unduplicated)	What was the total amount of Emergency Financial Aid Grants disbursed to students through all HEERF funds?	Average HEERF Amount Awarded
American Indian or Alaska	Count	Number	Amount	Amount
Native	71	O	\$ 0.00	
Asian	Count	Number	Amount	Amount
	5,711	29	\$ 63,750.00	\$2,198.28
Black or African American	Count	Number	Amount	Amount
	2,063	8	\$ 16,500.00	\$2,062.50
Hispanic/Latino	Count	Number	Amount	Amount
	13,478	44	\$ 97,500.00	\$2,215.91
Native Hawaiian or Other	Count	Number	Amount	Amariat
Pacific Islander	170	O	\$ 0.00	
White	Count	Number	Amount	Amount
	3,935	10	\$ 17,250.00	\$1,725.00

Two or more races	Count 1,603	Number 6	Amount \$ 13,500.00	Amount \$2,250.00
Race/ethnicity unknown	Count 272	Number O	Amount \$ 0.00	Amarint
Nonresident alien	Count O	Number O	Amount \$ 0.00	Amarint
Students not categorized in IPEDS	Count O	Number O	Amount \$ 0.00	Amount

Emergency Grants - Gender and Age

8) What percentage of students received emergency grants and how much did students receive in emergency grants by fund type and student type?

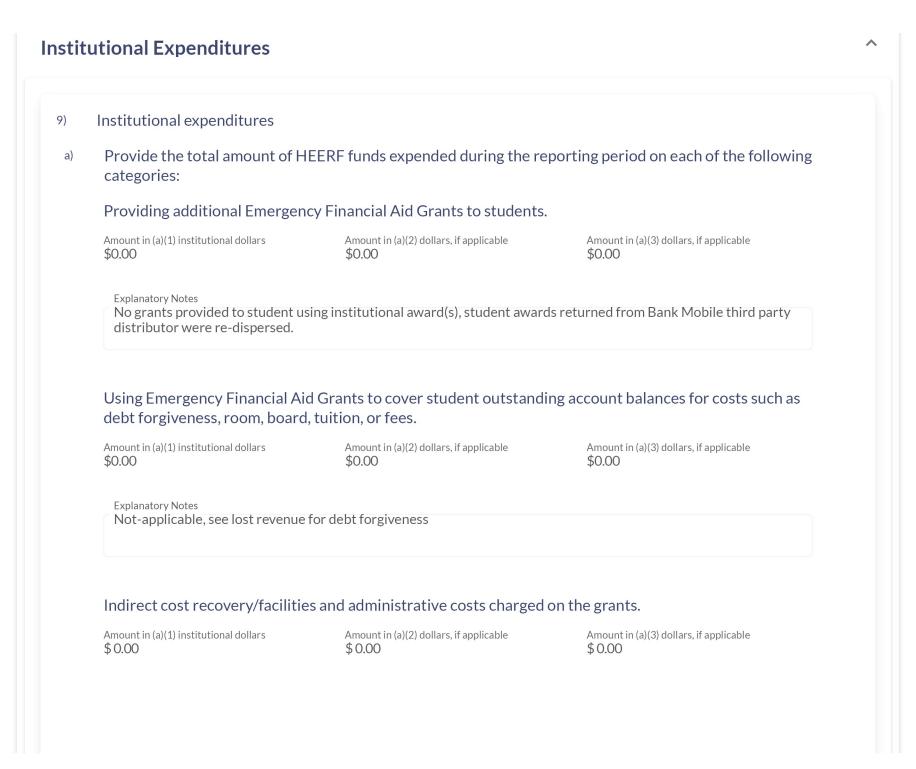
Note: Institutions must provide complete answers to each question.

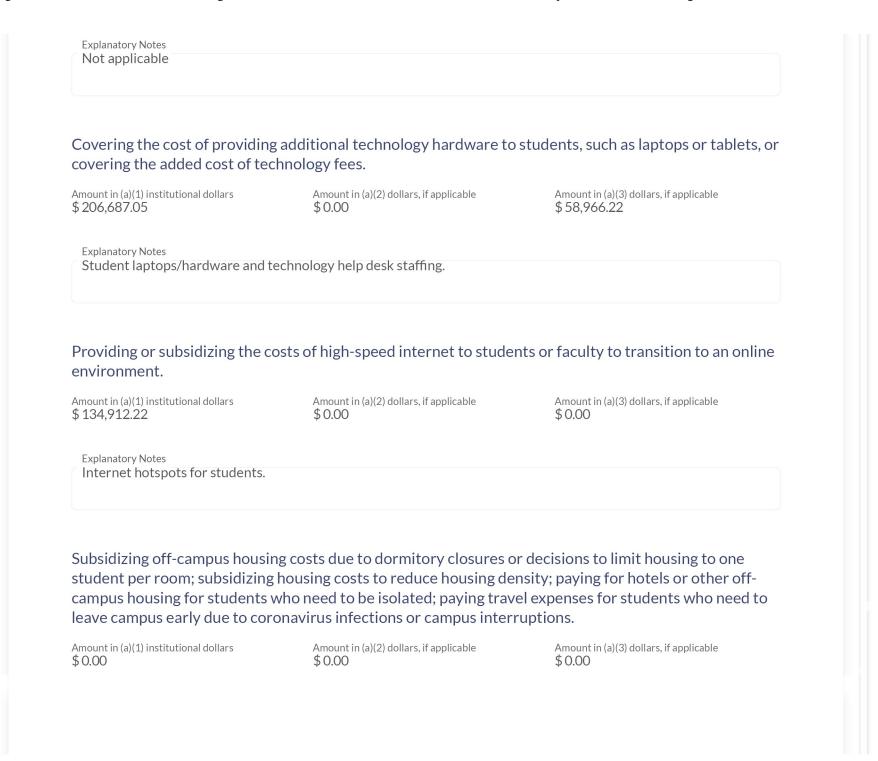
e) What number of students were enrolled, what number received emergency grants, and how much grant aid did the students receive by IPEDS gender categories?

Gender/Age (IPEDS categories)	Enrolled student count (unduplicated)	Number of students who received at least one Emergency Financial Aid Grant	What was the total amount of grants disbursed to students through all HEERF funds?	Average HEERF Amount Awarded
-------------------------------	---	---	--	---------------------------------

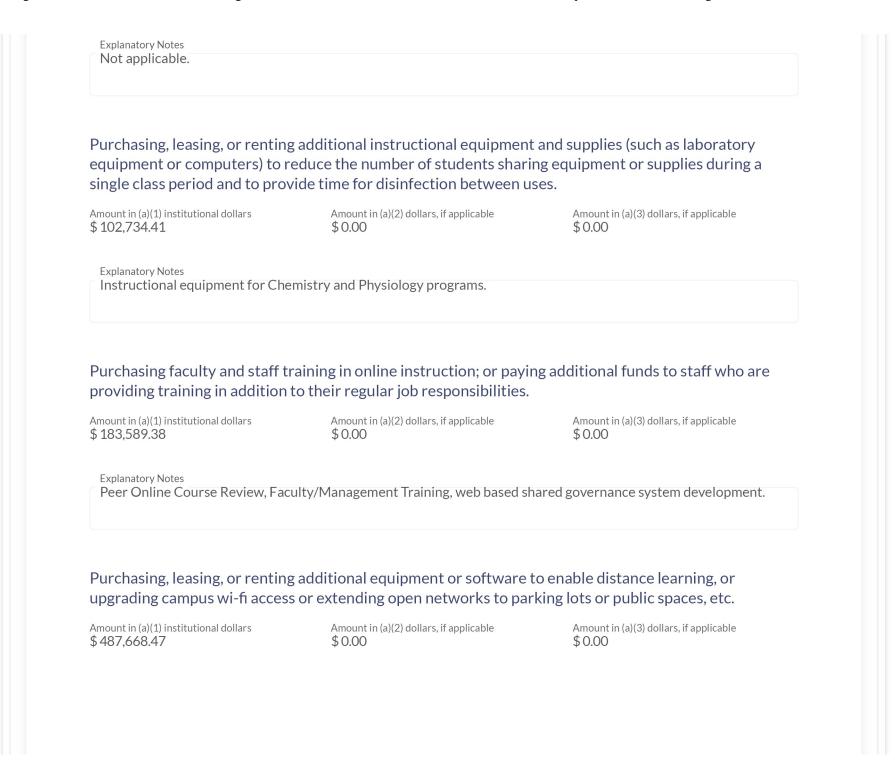
~

		(unduplicated)		
Men	Count 11,350	Number 38	Amount \$ 93,000.00	Amount \$2,447.37
Women	Count 15,953	Number 59	Amount \$ 115,500.00	Amount \$1,957.63
Students not categorized in IPEDS	Count O	Number O	Amount \$ 0.00	Amount
f) What number of students we did the students receive by IP			gency grants and ho	ow much grant aid
did the students receive by IP Institutions should follow IPEDS Fall enrol capture a student's age. For example, instit enrollment as of the institution's official fa students on a continuous basis (referred to October 31.	PEDS age categories Iment guidelines (https://nc tutions operating on a tradit II reporting date or October as program reporters) reporters Count	? es.ed.gov/ipeds/use-the-data, ional academic year calendar 15. Institutions operating on rt Fall enrollment as students Number	/survey-components/8/fall-e (semester, trimester, quarter a calendar that differs by pro enrolled any time during the Amount	nrollment) for when to c, or 4-1-4) report Fall ogram or that enrolls period August 1 and Amount
did the students receive by IP Institutions should follow IPEDS Fall enrol capture a student's age. For example, instit enrollment as of the institution's official fa students on a continuous basis (referred to October 31. Ages 25 and older	PEDS age categories Iment guidelines (https://nc tutions operating on a tradit Il reporting date or October o as program reporters) repor Count 7,130	? es.ed.gov/ipeds/use-the-data, ional academic year calendar 15. Institutions operating on rt Fall enrollment as students Number 40 Number	/survey-components/8/fall-e (semester, trimester, quarter a calendar that differs by pro enrolled any time during the Amount \$73,500.00 Amount	Amount Amount Amount Amount
did the students receive by IP Institutions should follow IPEDS Fall enrol capture a student's age. For example, instit enrollment as of the institution's official fa students on a continuous basis (referred to October 31.	PEDS age categories Iment guidelines (https://nc tutions operating on a tradit II reporting date or October as program reporters) report Count 7,130	? es.ed.gov/ipeds/use-the-data ional academic year calendar 15. Institutions operating on rt Fall enrollment as students Number 40	/survey-components/8/fall-e (semester, trimester, quarter a calendar that differs by pro enrolled any time during the Amount \$73,500.00	enrollment) for when to c, or 4-1-4) report Fall ogram or that enrolls period August 1 and Amount \$1,837.50





	duce density in eating facilities, to pr ons to accommodate social distancin	rovide pre-packaged meals, or to add ^{Ig.}
Amount in (a)(1) institutional dollars 0.00	Amount in (a)(2) dollars, if applicable 0.00	Amount in (a)(3) dollars, if applicable 0.00
Explanatory Notes Not applicable.		
more instructors and increasi	ing campus hours of operations.	al distancing, such as those for hiring
		al distancing, such as those for hiring Amount in (a)(3) dollars, if applicable \$ 0.00
more instructors and increasi Amount in (a)(1) institutional dollars \$ 295,707.66 Explanatory Notes	ing campus hours of operations. Amount in (a)(2) dollars, if applicable	Amount in (a)(3) dollars, if applicable \$ 0.00
more instructors and increasi Amount in (a)(1) institutional dollars \$ 295,707.66 Explanatory Notes Additional lab hours and Comm	ing campus hours of operations. Amount in (a)(2) dollars, if applicable \$ 0.00 unity Education short term training progr	Amount in (a)(3) dollars, if applicable \$ 0.00
more instructors and increasi Amount in (a)(1) institutional dollars \$ 295,707.66 Explanatory Notes Additional lab hours and Comm Construction, Renovation, an The Consolidated Appropriations Act, 202	ing campus hours of operations. Amount in (a)(2) dollars, if applicable \$ 0.00 unity Education short term training progr d Real Property Projects. 22 (P.L. 117-103), signed into law by President Bide	Amount in (a)(3) dollars, if applicable \$ 0.00 ams. n on March 15, 2022, expanded the allowable uses o
more instructors and increasi Amount in (a)(1) institutional dollars \$ 295,707.66 Explanatory Notes Additional lab hours and Comm Construction, Renovation, an The Consolidated Appropriations Act, 202 funds for IHEs that received funds under t	ing campus hours of operations. Amount in (a)(2) dollars, if applicable \$ 0.00 unity Education short term training progr d Real Property Projects. 22 (P.L. 117-103), signed into law by President Bider he HEERF (a)(2) programs (ALN 84.425J; T84.425J;	Amount in (a)(3) dollars, if applicable \$ 0.00 ams. n on March 15, 2022, expanded the allowable uses o X; 84.425L; 84.425M). Specifically, IHEs that received
more instructors and increasi Amount in (a)(1) institutional dollars \$ 295,707.66 Explanatory Notes Additional lab hours and Comm Construction, Renovation, an The Consolidated Appropriations Act, 202 funds for IHEs that received funds under to HEERF (a)(2) grant funds now may expendent	ing campus hours of operations. Amount in (a)(2) dollars, if applicable \$ 0.00 unity Education short term training progr d Real Property Projects. 22 (P.L. 117-103), signed into law by President Bider he HEERF (a)(2) programs (ALN 84.425J; T84.425J;	Amount in (a)(3) dollars, if applicable \$ 0.00 ams. n on March 15, 2022, expanded the allowable uses o K; 84.425L; 84.425M). Specifically, IHEs that received ns, or construction related to preventing, preparing fo
more instructors and increasi Amount in (a)(1) institutional dollars \$ 295,707.66 Explanatory Notes Additional lab hours and Comm Construction, Renovation, an The Consolidated Appropriations Act, 202 funds for IHEs that received funds under to HEERF (a)(2) grant funds now may expendent	Amount in (a)(2) dollars, if applicable \$ 0.00 unity Education short term training progr d Real Property Projects. 22 (P.L. 117-103), signed into law by President Bider he HEERF (a)(2) programs (ALN 84.425J; T84.425K d them on the acquisition of real property, renovation or commencing any renovations, construction, or real	Amount in (a)(3) dollars, if applicable \$ 0.00 ams. n on March 15, 2022, expanded the allowable uses o K; 84.425L; 84.425M). Specifically, IHEs that received ns, or construction related to preventing, preparing fo



Explanatory Notes

Equipment and software enabling distance learning: Box, Peoplesoft modifications for participation in California Virtual Campus/Online Education Initiative, equipment for online counseling services, Docusign software, and Google voice/Google services.

Implementing evidence-based practices to monitor and suppress coronavirus in accordance with public health guidelines.

Include campus safety and operations activities here. To the extent that campus safety and operations were not evidence-based, describe those activities in the explanatory notes field.

Amount in (a)(1) institutional dollars \$608,971.41

Amount in (a)(2) dollars, if applicable 0.00

Amount in (a)(3) dollars, if applicable \$637,741.60

Explanatory Notes

Director of COVID-19 Response, Covid-19 testing, nurse triage, graphic assistance for online communication, custodial microfiber service, signage, vaccination management, contact tracing, emergency response training, hot water heater for Police Department, and HVAC Air Filters.

Conducting direct outreach to financial aid applicants about the opportunity to receive a financial aid adjustment due to the recent unemployment of a family member or independent student, or other circumstances, described in section 479A of the Higher Education Act of 1965.

Amount in (a)(1) institutional dollars 0.00

Amount in (a)(2) dollars, if applicable 0.00

Amount in (a)(3) dollars, if applicable 0.00

Explanatory Notes Not applicable.

Replacing lost revenue from all sources.

Please see the Department's HEERF Lost Revenue FAQs (March 19, 2021) for more information regarding what may be appropriately included in an estimate of lost revenue.

Amount in (a)(1) institutional dollars \$6,718,048.80

Amount in (a)(2) dollars, if applicable 0.00

Amount in (a)(3) dollars, if applicable 0.00

Other Uses of (a)(1) Institutio	nal Portion funds.	
Amount in (a)(1) institutional dollars \$ 40,006.40		
Explanatory Notes Community services and creatin use of Student Wellness Ambas	ng a culture of wellness and support in Em sadors.	npowerment Resource Center as well as
Other uses of (a)(2) or (a)(3) f	unds, if applicable.	
	Amount in (a)(2) dollars, if applicable \$ 0.00	Amount in (a)(3) dollars, if applicable $\$0.00$
Explanatory Notes Not applicable.		
Annual Institutional Expendit	ures for each Program	
Amount in (a)(1) institutional dollars \$8,778,325.80	Amount in (a)(2) dollars, if applicable \$0.00	Amount in (a)(3) dollars, if applicable \$696,707.82
Total of Institutional Annual I	Expenditures	
Amount in all institutional dollars \$9,475,033.62		

sources:						tps://www2.ed.gov/about/offices
Academic Resources Estimated Amount \$ 0.00	Unpaid student accounts receivable or other student account debts (including tuition, fees, and institutional charges) Estimated Amount \$ 5,685,834.80	Room and Estimated Amo \$ 0.00		Enrollment decl including reduce tuition, fees, and institutional cha Estimated Amount \$ 0.00	bed	Supported research Estimated Amount \$ 0.00
Summer terms and ca Estimated Amount \$ 0.00	mps Auxiliary servic Estimated Amount \$ 0.00	es sources	Cancellec Estimated Amo \$ 0.00	l ancillary events	Estimat	uption of food service ted Amount 784.00
Dormitory services Estimated Amount \$ 0.00	Childcare servio Estimated Amount \$ 0.00	ces	including such as w reception conferenc facilities a	-	Estimat	ted Amount ,430.00

		religious worship) Estimated Amount \$ 0.00	
Parking revenue	Lease revenue	Royalties	Other operating revenue
Estimated Amount \$ 500,000.00	Estimated Amount \$ 0.00	Estimated Amount \$ 0.00	Estimated Amount \$ 0.00
Total (a)(1) lost revenue funds	Total (a)(2) lost revenue funds	Total (a)(3) lost revenue funds	TOTAL LOST REVENUE HEERF
\$6,718,048.80	\$ 0.00	\$ 0.00	\$6,718,048.80
			Estimated amounts need to sum to amounts reported in 9a
Briefly describe the "oth Brief description Not applicable.	ner operating revenue" report	ed above:	

10) Provide the unduplicated count of students who were enrolled at least once as a degree/certificate seeking student within the reporting period and their enrollment status at the end reporting period. The three statuses

rollment status for all degree/c riod	ertificate-seer	ing students	for the curre	ntreporting
a) Complete the following table for	the applicable rep	orting period		
	Number of degree/ certificate seeking students	Number of degree/ certificate seeking students who completed a program at your institution during the reporting period	Number of degree/ certificate seeking students who did not complete during the reporting period but were still enrolled at your institution (i.e., last enrollment record at the end of the reporting period is not a withdraw record)	Number of degree/ certificate seeking students who did not complete and withdrew from your institution (i.e., no completion record during the reporting period and the last enrollment record at the end of the reporting period is a withdraw record)
Academic level UNDERGRADUATE STUDENTS	Number 12,066	Number 473	Number 8,291	Number 3,302

Academic level GRADUATE STUDENTS For students in both undergraduate and graduate categories, classify as a graduate student	Number O	Number O	Number O	Number O
Pell grant status (undergraduates only) PELL GRANT RECIPIENTS Designate the student as a Pell grant recipient if the student was a Pell grant recipient at any time within the applicable reporting period	Number 1,863	Number 186	Number 1,138	Number 539
Pell grant status (undergraduates only) NON-PELL GRANT RECIPIENTS Designate the student as a Pell grant recipient if the student was a Pell grant recipient at any time within the applicable reporting period	Number 10,203	Number 287	Number 7,153	Number 2,763
Enrollment intensity PART-TIME For students who had multiple enrollment intensities, classify as full-time	Number 8,675	Number 262	Number 5,621	Number 2,792
Enrollment intensity FULL-TIME For students who had multiple enrollment intensities, classify as full-time	Number 3,391	Number 211	Number 2,670	Number 510

~

Enrollment - Race

10) Provide the unduplicated count of students who were enrolled at least once as a degree/certificate seeking student within the reporting period and their enrollment status at the end reporting period. The three statuses (completed, withdrawn, and still enrolled) need to add up to the total number of students enrolled.

Enrollment status for all degree/certificate-seeking students for the current reporting period

a) Complete the following table for the applicable reporting period

6/29/2024, 11:32 AM

				record)
Race/ethnicity (IPEDS categories) AMERICAN INDIAN OR ALASKA NATIVE	Number 35	Number 1	Number 22	Number 12
Race/ethnicity (IPEDS categories)	Number	Number	Number	Number
ASIAN	2,321	114	1,655	552
Race/ethnicity (IPEDS categories) BLACK OR AFRICAN AMERICAN	Number 1,022	Number 25	Number 640	Number 357
Race/ethnicity (IPEDS categories)	Number	Number	Number	Number
HISPANIC/LATINO	6,051	225	4,205	1,621
Race/ethnicity (IPEDS categories) NATIVE HAWAIIAN OR OTHER PACIFIC ISLANDER	Number 81	Number 1	Number 51	Number 29
Race/ethnicity (IPEDS categories)	Number	Number	Number	Number
WHITE	1,687	83	1,119	485
Race/ethnicity (IPEDS categories)	Number	Number	Number	Number
	784	22	537	225
Race/ethnicity (IPEDS categories) RACE/ETHNICITY UNKNOWN	Number 85	Number 2	Number 62	Number 21
Race/ethnicity (IPEDS categories)	Number	Number	Number	Number
	O	O	O	O

rollment - Gender/Age				
student within the reporti (completed, withdrawn, ar Enrollment status for a	count of students who were en ing period and their enrollment nd still enrolled) need to add up	status at the end to the total numb	reporting period per of students en	l. The three statuse nrolled.
period				
a) Complete the follow	wing table for the applicable rep Number of	oorting period	Number of	Number
	INUTIDEL OF			
	degree/ certificate seeking students	degree/ certificate seeking students who	degree/ certificate seeking students who	Number of degree/ certificate seeking students who did not
	degree/ certificate seeking	degree/ certificate seeking students who completed a program at your institution during the	degree/ certificate seeking students who did not complete during the reporting period but	degree/ certificate seeking students who did not complete and withdrew from your institution
	degree/ certificate seeking	degree/ certificate seeking students who completed a program at your institution	degree/ certificate seeking students who did not complete during the reporting period but were still enrolled at	degree/ certificate seeking students who did not complete and withdrew from your institution (i.e., no completion
	degree/ certificate seeking	degree/ certificate seeking students who completed a program at your institution during the reporting	degree/ certificate seeking students who did not complete during the reporting period but were still	degree/ certificate seeking students who did not complete and withdrew from your institution (i.e., no

umber	Number	Number	Number
218	306	4,950	
			1,962
umber	Number	Number	Number
848	167	3,341	1,340
	Number	Number	Number
	177	2,283	1,213
	Number	Number	Number
	296	6,008	2,089
umber	Number	Number	Number
	O	O	O
	umber 673 umber 393 umber	.673 177 umber .393 296 umber Number	6731772,283umber .393Number 296Number 6,008umberNumberNumber

FTE Positions

 \wedge

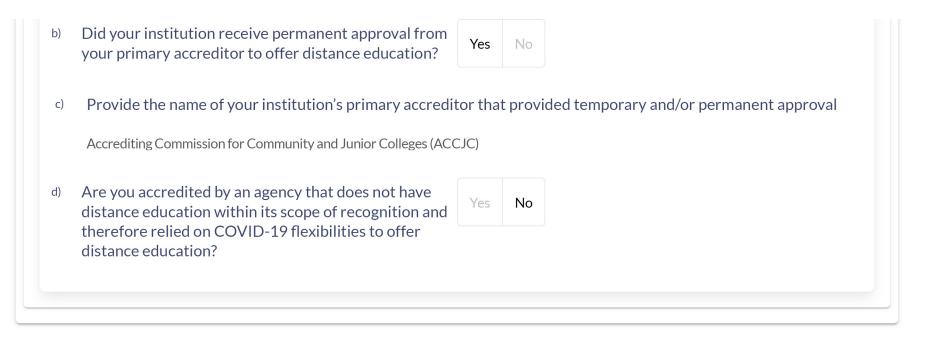
Provide the number of full-time equivalent (FTE) positions as of the listed reporting dates by IPEDS categories. 11) (The number of FTE positions includes all staff regardless of whether the position is funded by Federal, State, local, or other funds-including instructional and non-instructional staff and contractors-and equals the sum of the number of full-time positions plus the full-time equivalent of the number of part-time positions). Instructional Staff An occupational category that is comprised of staff who are either: 1) Primarily Instruction or 2) Instruction combined with research and/or public service. The intent of the Instructional Staff category is to include all individuals whose primary occupation includes instruction at the institution. Full-time equivalent (FTE) positions as of November 1, 2023 245 Non-Instructional Staff Full-time equivalent (FTE) positions as of November 1, 2023 376

Accreditor Approval

~

- 12) Did your institution receive approval from your primary accreditor to offer distance education after the start of the national emergency?
- a) Did your institution receive temporary approval from your primary accreditor to offer distance education?

Yes No



Site Resources

About the Data
Grantee Help
Data Download
API Documentation
Glossary
ESF Contacts





www.covid-relief-data.ed.gov An official website of the Department of Education

Website Policies

Looking for U.S. government information and services? **Visit USA.gov** Looking for U.S. government information and services?**Visit USA.gov**

U.S. Department of Education

Contact Us 1-800-USA-LEARN

U.S. Department of Education

Contact Us 1-800-USA-LEARN